

115th USAHA / 54th AAVLD Annual Meeting



Critical Mass Survey Results

Jack A. Shere, DVM, PhD

U.S. Department of Agriculture
Animal and Plant Health Inspection Service
Veterinary Services
Eastern Region
September 28 – October 5, 2011







Survey Results: States that Completed Survey

Alabama	Alaska	Arizona	Arkansas	California
Colorado	Connecticut	Delaware	Florida	Idaho
Illinois	Indiana	Iowa	Kentucky	Maine
Maryland	Massachusetts	Michigan	Minnesota	Missouri
Montana	Nebraska	Nevada	New Hampshire	New Jersey
New York	North Carolina	North Dakota	Ohio	Oklahoma
Oregon	Pennsylvania	Rhode Island	South Carolina	South Dakota
Tennessee	Texas	Utah	Vermont	Virginia
Washington	West Virginia	Wisconsin	Wyoming	







Survey Results: States that Did Not Respond to Survey

Georgia*

Hawaii

Kansas

Louisiana

Mississippi

New Mexico

Puerto Rico**

^{**}Puerto Rico does not have a State Vet at this time; VS-PR AVIC was unable to obtain information.





^{*}State Veterinarian Retired.



Survey Results: Federal Units that Completed Survey

NVSL	CEAH	EM&D	CVB	NAHPP	NAHLN	VS-Alabama
VS-Arkansas	VS-Arizona	VS-California*	VS-Colorado	VS-Florida	VS-Georgia	VS-Idaho
VS-Illinois	VS-Indiana	VS-Iowa	VS-Kansas	VS-Kentucky	VS-Louisiana	VS-Maryland*
VS-Michigan	VS-Minnesota	VS- Mississippi	VS-Missouri	VS-Nebraska	VS-New England*	VS-New Jersey
VS-New Mexico	VS-New York	VS-North Carolina	VS-North Dakota	VS-Ohio*	VS-Oklahoma	VS-Oregon
VS- Pennsylvania	VS-Puerto Rico	VS-South Carolina	VS-South Dakota	VS- Tennessee	VS-Texas	VS-Utah
VS-Virginia	VS- Washington*	VS-Wisconsin	VS-Wyoming			



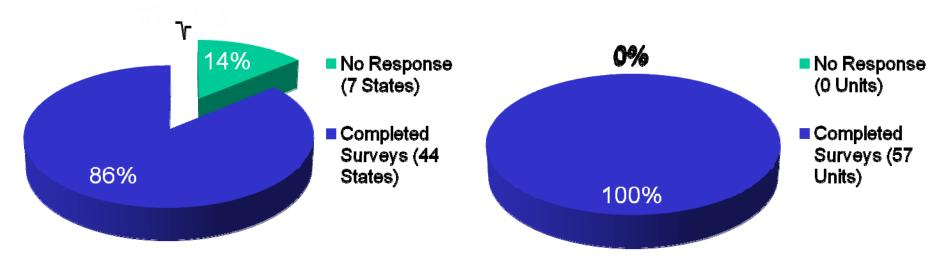




Response Rate for State and Federal Units

State Reponse

Federal Response









Number of Personnel Agriculturally Employed

State Personnel					
Full-Time	Part-Time	Contractor			
1102	52	0			
Total Agriculturally Employed State Personnel: 1154*					

Federal Personnel					
Full-Time	Part-Time	Contractor			
1637	95	5			
Total Agriculturally Employed Federal Personnel: 1737					

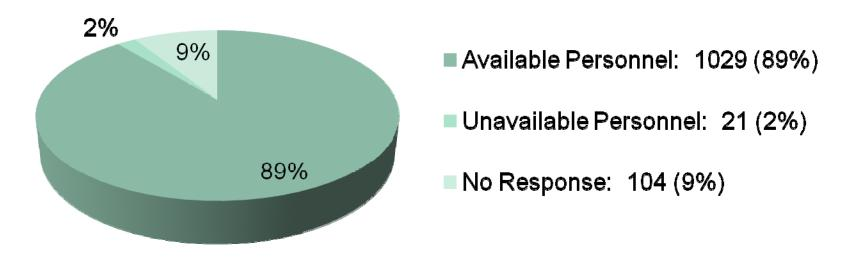
^{*} Missing data from Georgia, Hawaii, Kansas, Louisiana, Mississippi, New Mexico, and Puerto Rico.







State Personnel Available for In-State Deployment



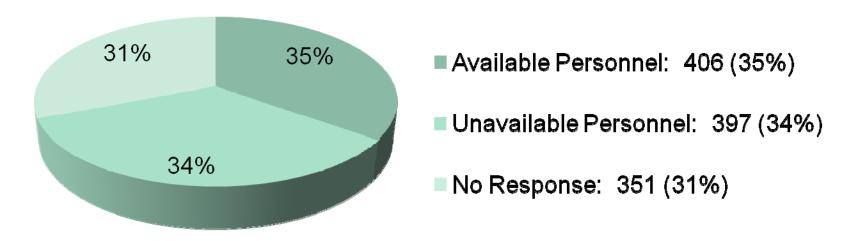
Total Agriculturally Employed State Personnel: 1154*







State Personnel Available for Out-of-State Deployment



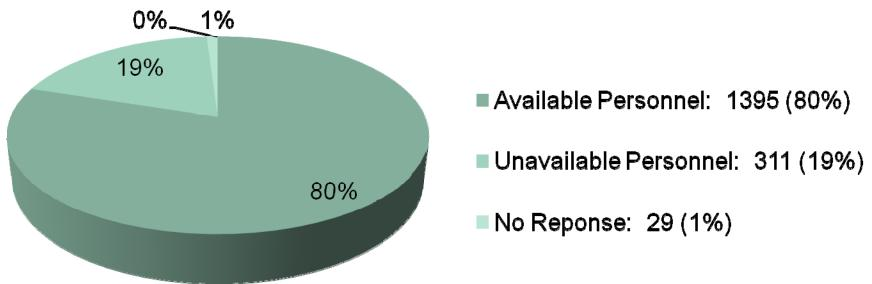
Total Agriculturally Employed State Personnel: 1154*







Federal Personnel Available for In-State Deployment



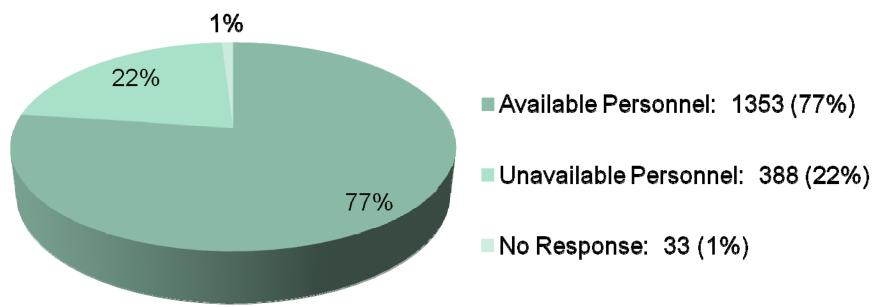
Total Agriculturally Employed Federal Personnel: 1737







Federal Personnel Available for Out-of-State Deployment



Total Agriculturally Employed Federal Personnel: 1737



Safeguarding Animal Health





Professional Category: State Personnel

Professional Category	In-State	Out-of State
Administrative Support	117	26
Animal Health Technician	132	61
IT Support	13	7
Livestock Inspector	257	90
Livestock or Poultry Specialist	42	12
Veterinarian	271	153
Other	197	57
TOTAL	1029	406

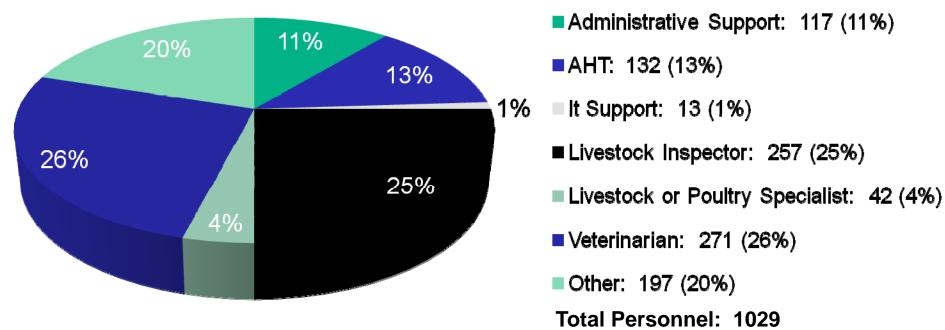






Professional Category: State Personnel

State Personnel Available for In-State Deployment by Professional Category



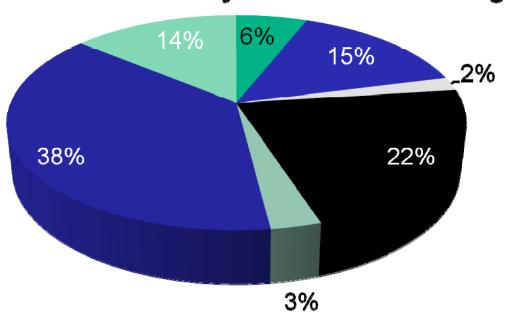


VS_Veterinary Services



Professional Category: State Personnel

State Personnel Available for Out-of-State Deployment by Professional Category



- Administrative Support: 26 (6%)
- ■AHT: 61 (15%)
- ■IT Support: 7 (2%)
- Livestock Inspector: 90 (22%)
- Livestock or Poultry Specialist: 12 (3%)
- Veterinarian: 153 (38%)
- Other: 57 (14%)

Total Personnel: 406





Professional Category: Federal Personnel

Professional Category	In-State	Out-of State
Administrative Support	321	304
Animal Health Technician	249	241
IT Support	56	61
Livestock Inspector	95	101
Livestock or Poultry Specialist	1	1
Veterinarian	440	423
Other	233	222
TOTAL	1395	1353

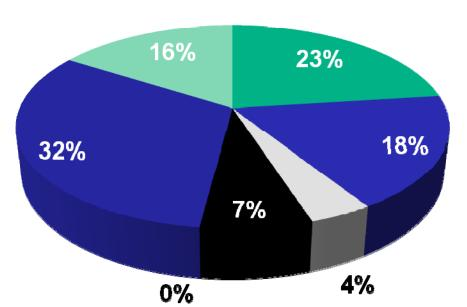






Professional Category: Federal Personnel

Federal Personnel Available for In-State Deployment by Professional Category



- Administrative Support: 321 (23%)
- ■AHT: 249 (18%)
- ■IT Support: 56 (4%)
- Livestock Inspector: 95 (7%)
- Livestock or Poultry Specialist: 1 (.0007%)
- Veterinarian: 440 (32%)
- Other: 233 (16%)

Total Personnel: 1395

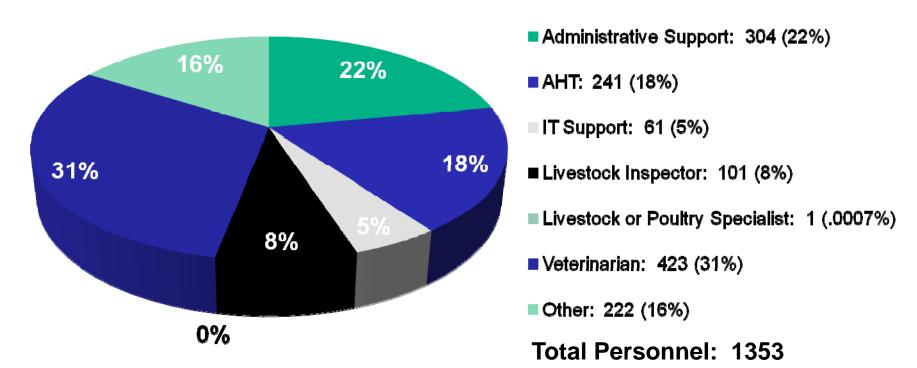






Professional Category: Federal Personnel

Federal Personnel Available for Out-of-State Deployment by Professional Category









Job Specialty: State Personnel

Job Specialty	In-State	Out-of State	Job Specialty	In-State	Out-of- State
Accounting	11	2	Database Manager	10	4
Administrative Officer	16	3	Export Document Examiner	1	0
Animal ID Coordinator	16	7	Export VMO	0	0
Area Emergency Coordinator	12	12	Field VMO	109	86
Area Epidemiologist	3	3	Port VMO	0	0
AVIC	4	0	Program Disease Epidemiologist	25	11
Clerical	60	11	Program Management	56	26
Contracting Manager	0	0	Species Specialist	58	32
Contracting Officer Technical Representative	0	0	Other	249	99
Cooperative Agreement Manager	1	0			

^{*} Data does not reflect a 100% response rate.







Job Specialty: Federal Personnel

Job Specialty	In-State	Out-of State	Job Specialty	In-State	Out-of- State
Accounting	23	23	Database Manager	12	9
Administrative Officer	53	52	Export Document Examiner	24	24
Animal ID Coordinator	43	42	Export VMO	28	18
Area Emergency Coordinator	26	24	Field VMO	135	135
Area Epidemiologist	41	38	Port VMO	23	22
AVIC	36	33	Program Disease Epidemiologist	10	10
Clerical	150	145	Program Management	47	43
Contracting Manager	0	0	Species Specialist	36	36
Contracting Officer Technical Representative	1	1	Other	459	437
Cooperative Agreement Manager	4	3			

^{*} Data does not reflect a 100% response rate.







Species Proficiency: State Personnel

Species Proficiency	In-State	Out-of- State	Species Proficiency	In-State	Out-of- State
Cattle	642	312	Bison	186	97
Equine	588	286	Camelid	159	114
Poultry	538	270	Cervid	271	168
Small Ruminant (Sheep and Goats)	590	278	Captive Wildlife	120	58
Swine	536	234	Pets, Small Animal	247	157
Avian Non-Poultry	199	96	Other	11	9
Aquatic	71	32			

^{*} Data does not reflect a 100% response rate.







Species Proficiency: Federal Personnel

Species Proficiency	In-State	Out-of- State	Species Proficiency	In-State	Out-of- State
Cattle	726	705	Bison	211	197
Equine	665	648	Camelid	185	181
Poultry	521	505	Cervid	275	264
Small Ruminant (Sheep and Goats)	600	583	Captive Wildlife	184	176
Swine	527	513	Pets, Small Animal	414	391
Avian Non-Poultry	275	265	Other	43	42
Aquatic	156	147			

^{*} Data does not reflect a 100% response rate.







Boots on the Ground

Eastern Region

	Eastern Region Totals
Total AHT	120.25
Total VMO	85
Total Field	206.5

Western Region

	Western Region Totals
Total AHT	89
Total VMO	87
Total Field	167.75

Total Number of Boots on the Ground: 374.25








FADD Summary

	Federal	State/Tribal	Total
Western Region	160	108	268
Eastern Region	128	104	232
Total FADDs	288	212	500

*As of July 2011









Veterinary Services Incident Management Teams

VS IMT ROSTER						
Position	Gold Team	Green Team	Blue Team	Red Team		
IC	Roxanne Mullaney, NY	Terry Taylor, VA	Byron Schick, OK	Kevin Petersburg, IA		
Deputy IC	Larry Schuler, ND		Barbara Porter-Spalding, ERO	John Huntley, WA		
Operations		Royce Wilson, MO	John R. Berry, LA	Kathy Burda, IL		
Deputy Ops	Mike Pruitt, OK	Mark Remick, MD	Timothy S. Rector, ND	Michael Greenlee, TX		
Plans	Kevin Cassidy, OCIO	David Pyburn, NCAHP	Kim Kirkham, KS	Steve Weber, CEAH		
Deputy Plans	Shelly Phillips, TN	Michael Dutcher, WI	Todd Duenckel, TN	Leslie Cole, OK		
Logistics	Ellen Washburn, TX	Linda Roach, IL	Charles Singer, MA	Mary Stephens, NY		
Deputy Logs	Billy Graham, TN		Heather Jackson, WRO	Joseph Mlakar, CEAH		
Finance/Admin	Timothy Solinger, IA	Gayle Wines, MI	Robert Wheeler, MI	Candice Suko-Stastny, ND		
Deputy Fin/Admin	Marnie Davidson, CEAH		Rick O'Neill, WY	Daisy Marrero, PA		
Safety	Chip Ridky, ME	Jean Nee, MO	Clement Dussault, NCAHP	Roy Isham, TN		
Safety	Steve D. Just, MN	Beth Wittenbrader, PA	Jessica Rivera, WI			
Liaison	Venaye Reece, SC	Rick Riesland, WY	Dan Harpster, OH	Brad LeaMaster, OR		
Liaison	Fraser Owens, VA	lan Stewart, MD	Scott Beutelschies, CA	Michael McDole, WY		
Information	LPA	LPA	LPA	LPA		
IT	Jason Krampien, IA	Donna Maes, NM	John Harris, CEAH	Jim Peak, CEAH		
IT	Edgardo Rosario, PR	Hyong Ngo, CO	Mark Carpenter, WRO	Jason Rife, OR		
EMRS	Kathy Nivens, MO	Elizabeth Meek, NC	Brian Archer, KS	Beth Cook, AR		
EMRS	Lech Szkudlarak, MA	Fred Soltero, PR	Stephen Goff, IA	Nancy Roberts, OK		
Epidemiologist	Suzan Loerzel, FL	Charles Gaiser, NC	Gary E. Stevens, NE	Sheryl Shaw, MN		
Epidemiologist	Eric Bush, CO	Kenneth Angel, AL	Deborah Dufficy, WY	Gillian Comyn, VA		
Total Personnel	19	17	20	19		







Discussion?





